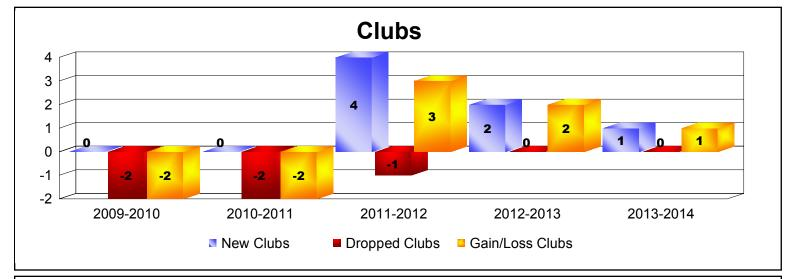
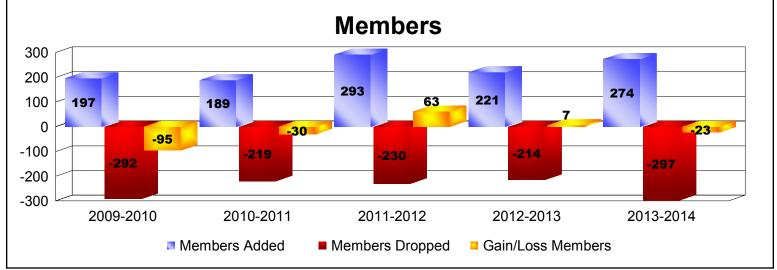
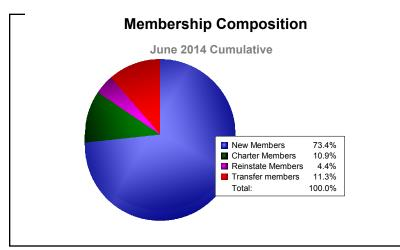
District 103 S

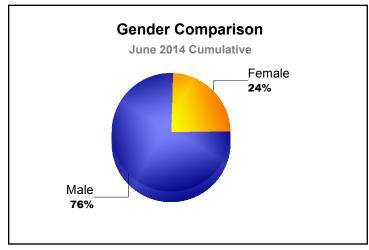
As of June 2014 Cumulative

Year	New Clubs	Dropped Clubs	Gain/ Loss Clubs	New Members	Charter Members	Reinstate Members	Transfer Members	Total Member Added	Total Members Dropped	Gain/ Loss Members
2009-2010	0	-2	-2	170	0	6	21	197	-292	-95
2010-2011	0	-2	-2	160	0	7	22	189	-219	-30
2011-2012	4	-1	3	175	96	7	15	293	-230	63
2012-2013	2	0	2	156	44	8	13	221	-214	7
2013-2014	1	0	1	201	30	12	31	274	-297	-23
Average	1	-1	0	172	34	8	20	235	-250	-16









MBR0065 Page 1 of 1 9/2/2014 12:29:27PM